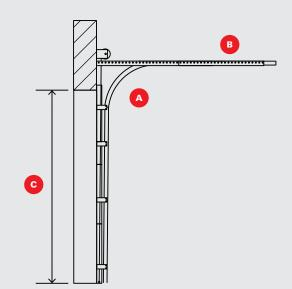


# THE BUG BLOCKER® SCREEN

STANDARD LIFT STAND ALONE

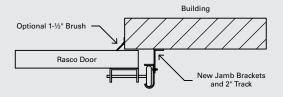
COMPANY		PREPARED BY			
EMAI	L	I	PHONE NUMBER		
ADDRESS					
СІТҮ			STATE	ZIP	
PURCHASE ORDER NUMBER			DATE RE	EQUIRED QTY	
TAG					
SPECIAL INSTRUCTIONS (Please note if this is for a quote)					
A	Rasco Door Track Size Needed:			🗌 2 in	🗌 3 in
B	Is there any interference for new track?			□ Yes	🗌 No
С	Opening Width:			ft _	in
D	Opening Height:			ft _	in
E	Is there a brush seal for the perimeter?			🗌 Yes	🗆 No
F	Mesh size?				
	□ 12 mesh stainless □ 30 mesh stainless				
	□ 16 mesh stainless □ Special				
G	Is the Rasco door to be trolley operated? $\Box$ Yes $\Box$ No				

EMAIL SURVEY FORM TO RASCO



NOTES: Door overlaps opening by 1" on each side.

DOORTOP ABOVE



RASCODOORS.COM SALES@RASCODOORS.COM 1-800-537-3802

# **Measuring Guide**





Track to bollard To make sure you have clearance for your Rasco door.








#### Distance from wall to furthest part of existing track at top of the opening


To ensure a proper seal on the sides, many tracks are farther away from wall at top of opening.





## Outside to outside of existing track

To ensure a proper fit with your door.



4

### Wall to outside edge of roll or distance to back of roll

To ensure a tight seal on the sides.

**RASCO**INDUSTRIES<sup>\*\*</sup>

5310 SHORELINE DR MOUND, MN 55364 UNITED STATES

RASCODOORS.COM SALES@RASCODOORS.COM 1-800-537-3802

09/12/22