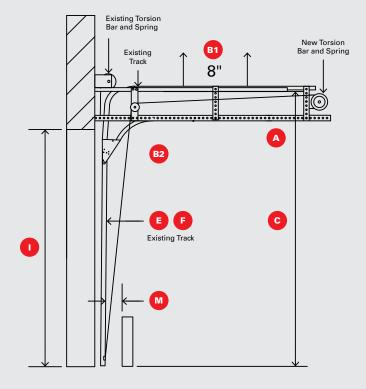


# THE BUG BLOCKER® SCREEN

STANDARD LIFT SWITCH TRACK

COMPANY		PREPARED BY			
EMAIL		I	PHONE NUMBER		
ADDRESS					
CITY STATE ZIP					
PURCHASE ORDER NUMBER			DATE B		ΟΤΥ
FUNC	Shage Orden Nomben				
TAG					
SPECIAL INSTRUCTIONS (Please note if this is for a quote)					
A	Any interference for Rasc	o track?		□ Yes	🗆 No
B	Select an Option:				
	□ B1 - High lift the existing track 8" (best option)				
	B2 - Add fixed panel to top of opening				
C	Floor to existing horizontal track? ft				
	What is the existing door thickness? ir				
	What is the track width?		□ 2 in		
	5 5 – – –				🗌 No
G	When open, can the existing door stop a minimum of 7" above the opening?				🗌 No
H	Opening Width:			ft _	in
0	Opening Height:			ft _	in
J	Existing Door Width:			ft _	in
К	Existing Door Height:			ft _	in
C	Outside to outside of exis	ck?	ft _	in	
M	What is the distance from track to bollard? in				
N	Mesh size?				
	□ 12 mesh stainless □ 30 mesh stainless				
	□ 16 mesh stainless □ Special				
0	If existing door is motor operated, provide an interlock switch on Rasco track.				
P	If Rasco door is to be motor operated, provide an interlock switch.				
0	If the graduated hinge count is not typical (1,2,3,4 etc.) What is it?				
EMAIL SURVEY FORM TO RASCO					



**DOOR SIDE VIEW** 

NOTES: A torsion bar support is required on all doors 10' or wider and a solid shaft if 12' or wider. Switch track cannot be used if existing door has outside pull cables. or has TKO, Workhorse or Barcol type tracks.

DOORTOP ABOVE



RASCODOORS.COM SALES@RASCODOORS.COM 1-800-537-3802

# **Measuring Guide**





Track to bollard To make sure you have clearance for your Rasco door.








#### Distance from wall to furthest part of existing track at top of the opening


To ensure a proper seal on the sides, many tracks are farther away from wall at top of opening.





## Outside to outside of existing track

To ensure a proper fit with your door.



4

### Wall to outside edge of roll or distance to back of roll

To ensure a tight seal on the sides.

**RASCO**INDUSTRIES<sup>\*\*</sup>

5310 SHORELINE DR MOUND, MN 55364 UNITED STATES

RASCODOORS.COM SALES@RASCODOORS.COM 1-800-537-3802

09/12/22