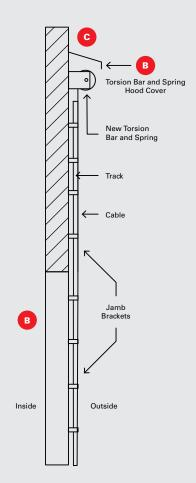


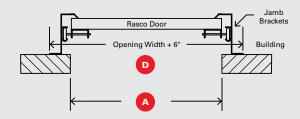
COMPANY		PREPARED BY			
EMAIL			PHONE NUMBER		
ADDRESS					
CITY			STATE	ZIP	
PURCHASE ORDER NUMBER			DATE RE	REQUIRED QTY	
TAG					
SPECIAL INSTRUCTIONS (Please note if this is for a quote)					
A	Opening Width:			ft _	in
В	Opening Height:			ft _	in
C	Is there clearance above for door? (Opening Height + Door Height + 2')			☐ Yes	□ No
D	Is there side to side clearance? (Opening Width + 6" with 2" Track and 7" for 3" Track			☐ Yes	□ No
E	Any interference on outside of building?			☐ Yes	□ No
F	Is the door to be motor operated?			☐ Yes	□ No
G	Rasco Door Track Size:			☐ 2 in	□ 3 in
H	Is a hood cover needed?			☐ Yes	□ No
	Security Door Height:			ft _	in

DOOR SIDE VIEW



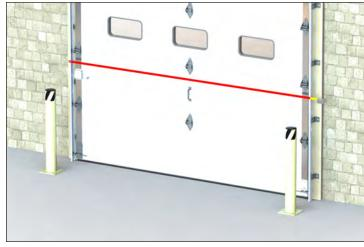
NOTES: A solid shaft is required on all doors 12' or wider or motorized.

DOORTOP ABOVE



Measuring Guide





1 Tr

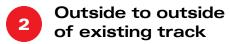
Track to bollard

To make sure you have clearance for your Rasco door.




Distance from wall to furthest part of existing track at top of the opening

To ensure a proper seal on the sides, many tracks are farther away from wall at top of opening.



To ensure a proper fit with your door.



Wall to outside edge of roll or distance to back of roll

To ensure a tight seal on the sides.

